

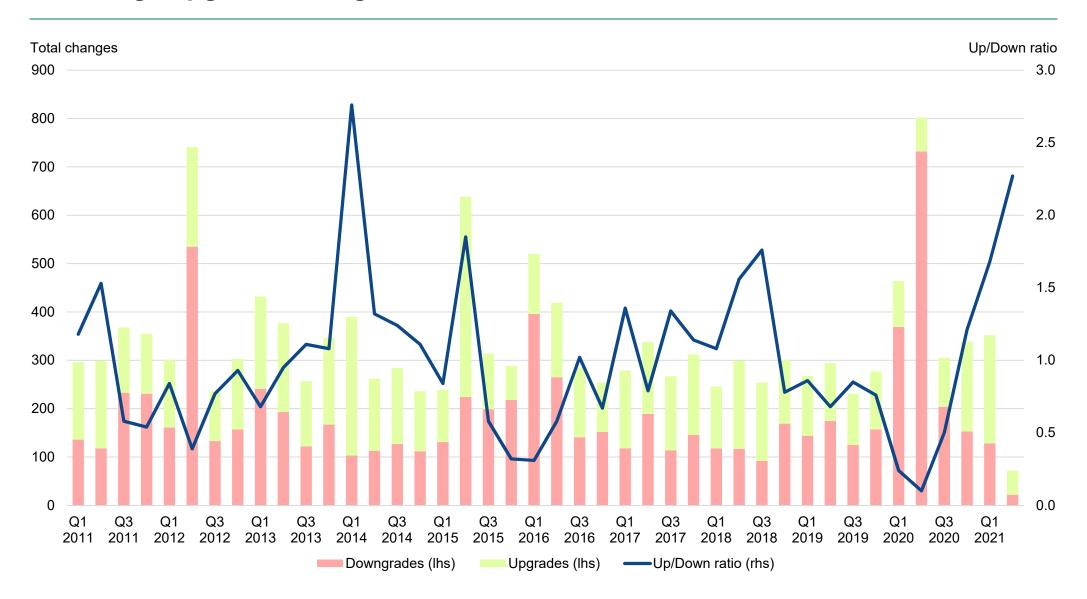
TwentyFour Multi-Sector Bond Q2 update

May 2021





US ratings upgrade/downgrade ratio



16 April 2021



Where are we now?

The pace of change in credit spreads has been blindingly quick and in our view it's likely we will surpass the previous cycle lows in many sectors' spreads in 2021

Index	Wide spread at start of new cycle (bp)	Low basis point spread in old cycle	Todays spread over risk free (bp)
US IG	397	88	89
Euro IG	228	70	84
GBP IG	272	104	103
US HY	1,082	326	337
Euro HY	865	235	301
GBP HY	1,032	349	370
Coco	685	249	306



Multi-Sector Bond Funds vs. ICE Global Bond Index

	ICE Global Bond Index	Dynamic Bond Fund	Vontobel Fund – Twentyfour Strategic Income Fund
Size	\$67.1 trillion	£1,870.17 million	£4,636.57 million
Number of issuers	4,724	167 (ex. ABS)	183 (ex. ABS)
Credit spread duration	N/A	3.75yrs	3.93yrs
Core govt bond interest rates duration	N/A	1.28yrs	1.37yrs
Overall interest rate duration	7.20yrs	3.54yrs	3.65yrs
Yield-to-worst	1.00%	3.83%	3.89%
Average rating	AA3	BBB-	BBB-
	Unmanaged	Actively managed	Actively managed

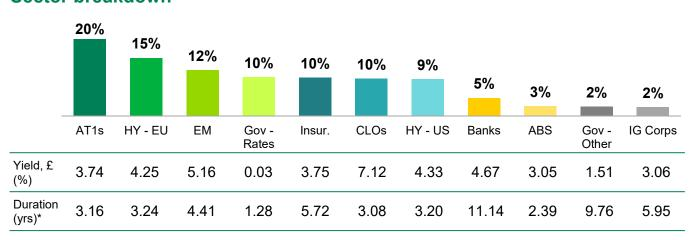
ICE Global Bond Index has been chosen as a proxy for the fixed income market overall.

Past performance is not a reliable indicator of future performance. The performance figures for the funds are shown in GBP on a mid-to-mid basis inclusive of net reinvested income and net of all fund expenses. Performance data does not take into account any commissions and costs charged when shares of the funds are issued and redeemed. Yield for the Index is shown as the weighted-average of each bond's local currency yield with no FX hedging adjustments, while the yield for the funds are shown at hedged portfolio level and gross of expenses. The value of an investment and the income from it can fall as well as rise as a result of market and currency fluctuations and you may not get back the amount originally invested. It is not possible to invest directly into an index and they will be not be actively managed. Please see Indices Glossary slide for further information on the index. See Important Information slides for TwentyFour's average credit rating methodology. Source: ICE Indices, TwentyFour, 30 April 2021

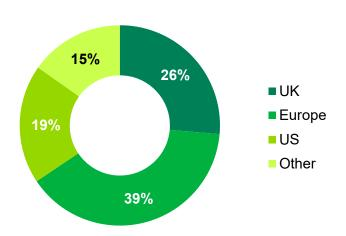


Dynamic Bond Fund portfolio positioning

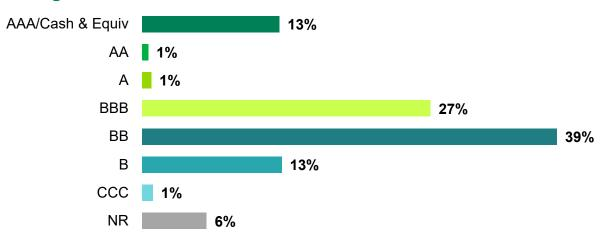
Sector breakdown



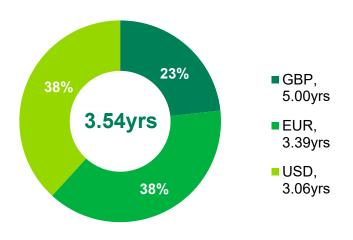
Geographic breakdown



Rating breakdown



Interest rate duration by yield curve

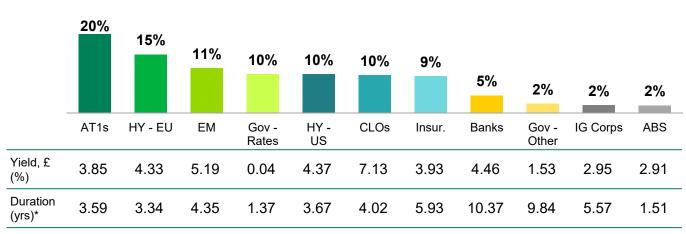


^{*}Duration is Credit Spread for all sectors excluding Government Rates which is Interest Rate Duration. Geography for ABS calculated on a direct exposure basis. See Important Information slides for TwentyFour's credit rating methodology. Positioning numbers are rounded to nearest integer and therefore only approximate.

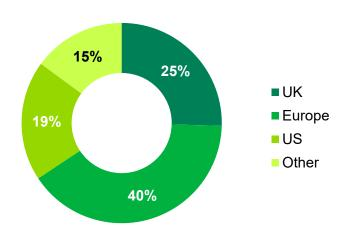
Vontobel Fund – TwentyFour Strategic Income Fund portfolio positioning



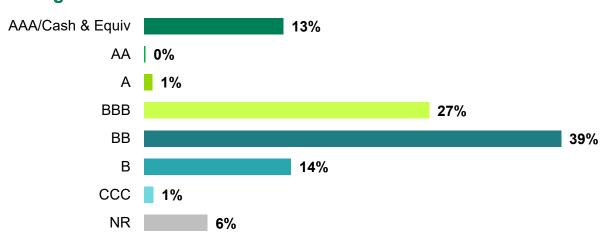
Sector breakdown



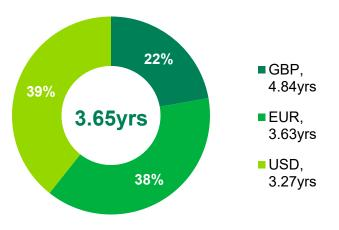
Geographic breakdown



Rating breakdown



Interest rate duration by yield curve



^{*}Duration is Credit Spread for all sectors excluding Government Rates which is Interest Rate Duration. Geography for ABS calculated on a direct exposure basis. See Important Information slides for TwentyFour's credit rating methodology. Positioning numbers are rounded to nearest integer and therefore only approximate.

Multi-Sector Bond Funds YTD 2021 performance contribution per sector



Sector	Dynamic Bond Fund	Vontobel Fund – TwentyFour Strategic Income Fund
ABS - CLOs	0.20%	0.23%
ABS - non CLOs	0.03%	0.03%
Banks - AT1s	0.63%	0.63%
Banks - non AT1s	0.17%	0.11%
Insurance	0.15%	0.16%
Government - Rates	-0.02%	-0.02%
Government- Other	-0.14%	-0.14%
High Yield - EU	0.35%	0.37%
High Yield - US	0.01%	-0.01%
IG Corps	0.03%	0.03%
Emerging Markets	0.10%	0.09%
Total Return	1.51%	1.47%

Past performance is not a reliable indicator of future performance. The net return contribution per sector is calculated by adjusting the realised gross contribution per sector by portfolio fees apportioned on the basis of average sector portfolio weighting. The performance figures for the funds are shown in GBP on a mid-to-mid basis inclusive of net reinvested income and net of all fund expenses. Performance data does not take into account any commissions and costs charged when shares of the funds are issued and redeemed. The value of an investment and the income from it can fall as well as rise as a result of market and currency fluctuations and you may not get back the amount originally invested.

Source: TwentyFour; 30 April 2021



Dynamic Bond Fund performance

Cumulative performance	1 month	3 months	6 months	1 year	3 years	5 years
I Gross Acc Shares	0.81%	1.30%	6.33%	15.85%	15.28%	32.90%

Discrete performance	YTD	2020	2019	2018	2017	2016	Since Inception*
I Gross Acc Shares	1.51%	6.55%	9.43%	-2.42%	8.89%	5.44%	102.02%

Rolling performance	04.20-04.21	04.19-04.20	04.18-04.19	04.17-04.18	04.16-04.17
I Gross Acc Shares	15.85%	-1.75%	1.28%	4.60%	10.22%

Past performance is not a reliable indicator of future performance. The performance figures shown are in GBP on a mid-to-mid basis inclusive of net reinvested income and net of all fund expenses. Performance data does not take into account any commissions and costs charged when shares of the fund are issued and redeemed. The value of an investment and the income from it can fall as well as rise as a result of market and currency fluctuations and you may not get back the amount originally invested. *Inception date of Dynamic Bond Fund: 26 April 2010.

Source: TwentyFour

30 April 2021

Vontobel Fund – TwentyFour Strategic Income Fund performance



Cumulative performance	1 month	3 months	6 months	1 year	3 years	5 years
Class G Acc	0.80%	1.33%	6.21%	15.66%	16.66%	34.64%

Discrete performance	YTD	2020	2019	2018	2017	2016	Since Inception*
Class G Acc	1.47%	7.71%	9.59%	-2.36%	8.99%	5.90%	32.90%

Rolling performance	04.20-04.21	04.19-04.20	04.18-04.19	04.17-04.18	04.16-04.17
Class G Acc	15.66%	-0.53%	1.40%	4.88%	10.04%

Past performance is not a reliable indicator of future performance. The performance figures shown are in GBP on a mid-to-mid basis inclusive of net reinvested income and net of all fund expenses.

Performance data does not take into account any commissions and costs charged when shares of the fund are issued and redeemed. The value of an investment and the income from it can fall as well as rise as a result of market and currency fluctuations and you may not get back the amount originally invested. *Inception date of the Vontobel Fund – TwentyFour Strategic Income Fund: 30 November 2015.



Multi-Sector Bond funds

Key risks

- All financial investment involves risk. The value of your investment isn't guaranteed, and its value and income will rise and fall. Investors may not get back the full amount invested.
- Past performance may not be a reliable guide to future performance, and the fund may not achieve its investment objective.
- Fixed income carries two main risks, interest rate risk and credit risk: (1) Where long term interest rates rise, there is a corresponding decline in the market value of bonds and vice versa; (2) Credit risk refers to the possibility that the issuer of the bond will not be able to repay the principal and make interest payments.
- Typically, sub-investment grade securities will have a higher risk of issuer default, and are generally considered to be more illiquid than investment grade securities.
- Investing in emerging markets may be affected by political developments, currency fluctuations, illiquidity and volatility.
- The funds can invest in structured credit products or asset-backed securities (ABS). The issuer of such products may not receive the full amounts owed to them by underlying borrowers, which would affect the value of the fund. Credit and prepayment risks also vary by tranche which may affect the fund's performance.
- The funds have the ability to use derivatives, including but not limited to FX forwards, for hedging and EPM purposes only. This may magnify gains or losses.
- The fund's investments may be subject to sustainability risks. Information on how sustainability risks are managed in the fund may be obtained from twentyfouram.com/responsible-investment & vontobel.com/SFDR.



TwentyFour's indices glossary

Any index comparison is provided for informational purposes only and should not be used as the basis for making an investment decision. There are significant differences between client portfolios and the indices referenced including, but not limited to, risk profile, liquidity, volatility and asset composition. Please note, indices are not actively managed and it is not possible to invest directly into them.

Definitions:

ICE BofAML Global Bond Index – combines the ICE BofAML Global Broad Market Index with the ICE High Yield Index.

ICE BofAML Global Broad Market Index - tracks the performance of investment grade debt publicly issued in the major domestic and eurobond markets, including sovereign, quasi-government, corporate, securitized and collateralized securities.

ICE BofAML High Yield Index - tracks the performance of USD, CAD, GBP and EUR denominated below investment grade corporate debt publicly issued in the major domestic or eurobond markets.

ICE BofAML Global Corporate Index - tracks the performance of investment grade corporate debt publicly issued in the major domestic and eurobond markets. Qualifying securities must have an investment grade rating (based on an average of Moody's, S&P and Fitch), at least 18 months to final maturity at the time of issuance, at least one year remaining term to final maturity as of the rebalancing date and a fixed coupon schedule.

ICE BofAML Sterling High Yield Index - tracks the performance of sterling denominated below investment grade, but not in default, corporate debt publicly issued in the UK domestic or eurobond markets and includes issues with a credit rating of BBB or below, as rated by Moody's, S&P and Fitch.

ICE BofAML Euro High Yield Index - tracks the performance of euro denominated below investment grade, but not in default, corporate debt publicly issued in the euro domestic or eurobond markets and includes issues with a credit rating of BBB or below, as rated by Moody's, S&P and Fitch.

ICE BofAML US High Yield Index - tracks the performance of US dollar denominated below investment grade, but not in default, corporate debt publicly issued in the US domestic market, and includes issues with a credit rating of BBB or below, as rated by Moody's, S&P & Fitch.

ICE BofAML US Investment Grade Corporate Bond Index - incorporates investment grade, US dollar- denominated, fixed-rate, taxable corporate bonds. It includes USD denominated, publicly issued securities by US and non US issuers. Issuers included industrial, financial and utility entities.

ICE BofAML Euro Investment Grade Corporate Bond Index - incorporates investment grade, euro- denominated, fixed-rate, taxable corporate bonds. It includes euro denominated, publicly issued securities by European and non European issuers. Issuers included industrial, financial and utility entities.

ICE BofAML UK Investment Grade Corporate Bond Index - incorporates investment grade, sterling- denominated, fixed-rate, taxable corporate bonds. It includes sterling denominated, publicly issued securities by UK and non UK issuers. Issuers included industrial, financial and utility entities.

ICE BofAML Contingent Convertibles (CoCo) Banking Total Return Index - provides a broad representation of the developed and emerging market bank CoCo issuance in GBP, EUR and USD. The Index tracks the performance and emergent issuance of Basel III compliant Additional Tier 1 (AT1) CoCos by banks.

ICE BofAML Euro Subordinated Financial Index - made up of 50% euro subordinated financials and 50% euro subordinated non-financials.

ICE BofAML Emerging Markets Corporate Bond Index - tracks the performance of US dollar-denominated emerging markets government debt publicly issued in the US domestic market.

Source: ICE Indices



TwentyFour's indices glossary

Any index comparison is provided for informational purposes only and should not be used as the basis for making an investment decision. There are significant differences between client portfolios and the indices referenced including, but not limited to, risk profile, liquidity, volatility and asset composition. Please note, indices are not actively managed and it is not possible to invest directly into them.

Definitions:

FTSE 100 Index - a capitalization-weighted index of the 100 most highly capitalized companies traded on the London Stock Exchange which pass screening for size, liquidity and free-float criteria. The equities use an investibility weighting in the index calculation. The index was developed with a base level of 1000 as of December 30, 1983.

- Further details regarding the Benchmark Index (including its constituents) are available on the index provider's website at http://www.ftse.com/Indices/.

S&P 500 Index - widely regarded as the best single gauge of large-cap U.S. equities and serves as the foundation for a wide range of investment products. It measures the performance of 500 stocks from top US companies in leading industries of the US economy which comply with S&P's size, liquidity and free-float criteria and captures approximately 80% coverage of available market capitalization. The Index is free-float market capitalization weighted and rebalances on a quarterly basis (or more frequently if required).

- Further details regarding the Benchmark Index (including its constituents) are available on the index provider's website at http://supplemental.spindices.com/supplemental-data/eu.

US Generic Govt 10 Year Yield - The rates are comprised of Generic United States on-the-run government bill/note/bond indices. Yields are yield to maturity and pre-tax. These yields are based on the ask side of the market and are updated intraday.

German Government Bonds (Bunds) 10 Yr - The rates are comprised of Generic German government bonds. These yields are based on the bid side of the market.

Euro Interbank Offered Rate (Euribor) - rates are based on the average interest rates at which a large panel of European banks borrow funds from one another. There are different maturities, ranging from one week to one year.


London Inter-bank Offered Rate (Libor) - the average interest rate at which a selection of banks in London are prepared to lend to one another in British pounds. There are different maturities, ranging from overnight to one year.



Contact details

TwentyFour Asset Management LLP

8th Floor
The Monument Building
11 Monument Street
London
EC3R 8AF
T: +44 (0)20 7015 8900
twentyfouram.com
sales@twentyfouram.com





Important information

This marketing document has been prepared and approved by TwentyFour Asset Management LLP, a company of the Vontobel Group ("Vontobel"), for information purposes only.

The Dynamic Bond Fund is a sub-fund of MI TwentyFour Investment Funds, a UCITS open-ended investment company incorporated with limited liability and registered in England and Wales under registered number IC000765 and with Product Reference Number 501573. Maitland Institutional Services Ltd, the authorised corporate director (ACD) of MI TwentyFour Investment Funds, has appointed TwentyFour Asset Management LLP as the investment manager to the ACD in respect of MI TwentyFour Investment Funds.

This document, its contents and any information provided or discussed in connection with it are strictly private and confidential and may not be reproduced, redistributed, referenced, or passed on, directly or indirectly, to any other person or published, in whole or in part, for any purpose, without the consent of TwentyFour (provided that you may disclose this document on a confidential basis to your legal, tax, or investment advisers (if any) for the purpose of obtaining advice). Acceptance of delivery of any part of this document by you constitutes unconditional acceptance of the terms and conditions of this notice. This document is an indicative summary of the securities described herein and may be amended, superseded or replaced by subsequent summaries. The final terms and conditions of the securities will be set out in full in the applicable offering document(s).

This document shall not constitute an offer or invitation or any solicitation of any offer to sell or to subscribe for or buy any securities described herein or to effect any transactions or to conclude any legal act of any kind whatsoever. This document is not intended to be relied upon as the basis for an investment decision, and is not, and should not be assumed to be, complete. TwentyFour is not acting as advisor or fiduciary. Accordingly, you must independently determine, with your own advisors, the appropriateness for you of the securities before investing. You are not entitled to rely on this document and TwentyFour accepts no liability whatsoever for any consequential losses arising from the use of this document or reliance on the information contained herein.

This document has not been submitted to or approved by the securities regulatory authority of any state or jurisdiction. It is not intended for this document to be distributed to or used by retail clients as defined in MiFID II (Directive 2014/65/EU, and its UK onboarding and onshoring legislation) and is directed only at recipients who are institutional clients such as eligible counterparties or professional clients as defined by MiFID II or similar regulations in other jurisdictions. No action has been made or will be taken that would permit a public offering of the securities described herein in any jurisdiction in which action for that purpose is required. No offers, sales, resales or delivery of any securities managed by TwentyFour or any of its affiliates or distribution of any offering material relating to such securities may be made in or from any jurisdiction except in circumstances which will result in compliance with any applicable laws and regulations and which will not impose any obligation on the above. Neither this document nor any copy of it may be distributed in any jurisdiction where its distribution may be restricted by law. Persons who receive this document should make themselves aware of and adhere to any such restrictions.

In addition, the information contained herein is directed exclusively at persons outside the United States who are not U.S. persons (as defined in Regulation S of the Securities Act ("Regulation S")) or acting for the account or benefit of a U.S. person in offshore transactions in reliance on Regulation S and in accordance with applicable laws. The securities discussed herein have not been and will not be registered or qualified under the United States Investment Company Act of 1940, as amended, nor the United States Securities Act of 1933, (the "Act"), as amended, nor with any securities regulatory authority of any State or other jurisdiction of the United States. Consequently, they may not be offered, sold, transferred or delivered, directly or indirectly in the United States or to any US Person unless the securities are registered under the Act, an exemption from the registration requirements of the Act and any applicable US state securities laws is available, or the transaction would not be subject to the Act.

Nothing in this document should be construed as legal, tax, regulatory, accounting or investment advice or as a recommendation, or making any representations as to suitability of any investment and/or strategies discussed and any reference to a specific security, asset classes and financial markets are for the purposes of illustration only and there is no assurance that the manager will make any investments with the same or similar characteristics as any investments presented. The investments are presented for discussion purposes only and are not a reliable indicator of the performance or investment profile of any composite or client account. Further, the reader should not assume that any investments identified were or will be profitable or that any investment recommendations or that investment decisions we make in the future will be profitable. Prospective investors are reminded that it is not possible to invest directly in an index. As the material was prepared without regard to specific objectives, financial situation or needs of any potential investors, they should seek professional guidance before deciding on whether to make an investment. Investments into shares or other securities should in any event be made solely on the basis of the relevant offering document and after seeking the advice of an independent finance, legal, accounting and tax specialist.

For the purposes of MiFID II, this communication is not in scope for any MiFID II / MiFIR (Regulation (EU) No 600/2014, and its UK onboarding and onshoring legislation) requirements specifically related to investment research. Furthermore, as non-independent research, it has not been prepared in accordance with legal requirements designed to promote the independence of investment research, nor are TwentyFour subject to any prohibition on dealing ahead of the dissemination of investment research.

To the maximum extent permitted by law, we will not be liable in any way for any loss or damage suffered by you through use or access to this information, or our failure to provide this information. Our liability for negligence, breach of contract or contravention of any law as a result of our failure to provide this information or any part of it, or for any problems with this information, which cannot be lawfully excluded, is limited, at our option and to the maximum extent permitted by law, to resupplying this information or any part of it to you, or to paying for the resupply of this information or any part of it to you.



Important information

TwentyFour, its affiliates and the individuals associated therewith may (in various capacities) have positions or deal in securities (or related derivatives) identical or similar to those described herein.

All information contained in this document, particularly any share prices, calculation data and forecasts, are based on the best information available at the date indicated in the document. The information in this document is not intended to predict actual results and no assurances are given with respect thereto. Neither TwentyFour, nor any other person undertakes to provide the recipient with access to any additional information or update this document or to correct any inaccuracies therein which may become apparent. Although TwentyFour believe that the information provided in this document is based on reliable sources, it does not guarantee the accuracy or completeness of information contained in this document which is stated to have been obtained from or is based upon trade and statistical services or other third party sources.

Past performance and forecasted performance (whether via modelling or similar) are not reliable indicators of future performance. Additionally, there can be no assurance that targeted or projected returns will be achieved, that TwentyFour or the securities discussed will achieve comparable results or that TwentyFour will be able to implement the investment strategy or any securities will achieve the investment objectives. In particular, statements contained in this document that are not historical facts are based on current expectations, estimates, projections, opinions and beliefs of TwentyFour. Such statements involve known and unknown risks, uncertainties and other factors, and reliance should not be placed thereon. In addition, this document contains "forward-looking statements". Actual events or results or the actual performance of accounts may differ materially from those reflected or contemplated in such forward looking statements. Prospective investors are reminded that the actual performance realised will depend on numerous factors and circumstances, some of which will be personal to the investor. No representation is made as to the reasonableness of the assumptions made within or the accuracy or completeness of any modelling or similar. All opinions and estimates are those of TwentyFour given as of the date thereof and are subject to change, may have already been acted upon and may not be shared by Vontobel.

Unless otherwise stated, any performance data will be calculated in GBP terms, inclusive of net reinvested income and net of all portfolio expenses but does not take into account any commissions and costs charged when the investment is issued or redeemed. Where ratings are available from the credit rating agencies specified in the portfolio's rating methodology, including S&P Global Ratings Inc, Moody's Investor Services Inc & Fitch Ratings Inc, TwentyFour will use the highest of the available ratings. Moody's® assigns a rating of Aaa as the highest to C as the lowest credit quality rating. S&P® assigns a rating of AAA as the highest to D as the lowest credit quality, Fitch assigns a rating of AAA as the highest to D as the lowest credit quality, where no rating has been requested, or there is insufficient information on which to base a rating, a rating agency may assign a rating of NR (Not Rated). For unrated sovereign issues TwentyFour will adopt the issuing sovereign's credit rating. The average credit quality (ACQ) is provided to indicate the average credit rating of the portfolio's underlying investments' rating and may change over time. The portfolio itself has not been rated by an independent rating agency and is provided for informational purposes only. The ACQ is determined by using a market-weighted equivalent rating and rounding to the nearest rating. For unrated bonds and cash and equivalents, when calculating the ACQ ratings, TwentyFour will determine an internal rating by considering all relevant factors, including but not restricted to, the relationship between the bond's maturity and its price and/or yield, the ratings of comparable bonds, the issuer's financial statements and the issuer's credit rating if available. The risk of default increases as a bond's rating decreases, so the ACQ provided is not a statistical measurement of the portfolio's default risk because a simple weighted average does not measure the increasing level of risk from lower-rated bonds. The ACQ may be lower if cash and e

Please remember that all investments come with risk. Positive returns, including income, are not guaranteed. Your investment may go down as well as up and you may not get back what you invested. Asset allocation, diversification and rebalancing do not ensure a profit or protection against possible losses in declining markets. Commissions, fees and other forms of remuneration may affect the performance negatively. This document does not disclose all the risks and other significant issues related to the securities discussed. Investing in fixed income securities comes with risks that can include but are not necessarily limited to credit risk of issuers, default risk, possible prepayments, market or economic developments, inflation risk and interest rate risk. The issuer of ABS products may not receive the full amounts owed to them by underlying borrowers, which would affect the performance of related securities. Investments in high-yield bonds may be subject to greater market fluctuations and risk of loss of income and principal than securities in higher rated categories. Investments in foreign securities involve special risks, including foreign currency risk and the possibility of substantial volatility due to adverse political, economic or other developments. Similarly, investments focused in a certain industry may pose additional risks due to lack of diversification, industry volatility, economic turmoil, susceptibility to economic, political or regulatory risks and other sector concentration risks.

This document does not disclose all the risks and other significant issues related to an investment in the securities. Prior to transacting, potential investors should ensure that they fully understand the terms of the securities and any applicable risks. This document is not a prospectus for any securities described herein. Investors should only subscribe for any securities described herein on the basis of information in the relevant offering documents (which has been or will be published and may be obtained in English from TwentyFour by visiting its website www.twentyfouram.com), and not on the basis of any information provided herein.

TwentyFour Asset Management LLP is registered in England No. OC335015, and is authorised and regulated in the UK by the Financial Conduct Authority, FRN No. 481888. Registered Office: 8th Floor, The Monument Building, 11 Monument Street, London, EC3R 8AF. Calls may be recorded for training or monitoring purposes. Copyright TwentyFour Asset Management LLP, 2021 (all rights reserved).



Important information

This marketing document was produced by TwentyFour Asset Management LLP, a company of the Vontobel Group (collectively "Vontobel") for institutional clients, for distribution in the UK.

The Vontobel Fund is an open-ended investment company with variable capital (Société d'Investissement à Capital Variable) incorporated on 4 October 1991 that falls within the scope of application of Part I of the Luxembourg Law of 17 December 2010 on undertakings for collective investment (an undertaking for collective investments in transferable securities, "UCITS"). The Board of Directors has appointed Vontobel Asset Management S.A. as the Management Company of the Fund (the "Management Company") and delegated to it the activities relating to the investment management, central administration and distribution of the Fund. For the Vontobel Fund – TwentyFour Strategic Income Fund, which operate as a sub-fund, the Management Company has further delegated investment management to TwentyFour Asset Management LLP.

This document is for information purposes only and does not constitute an offer, solicitation or recommendation to buy or sell shares of the fund/fund units or any investment instruments, to effect any transactions or to conclude any legal act of any kind whatsoever. Subscriptions of shares of the fund should in any event be made solely on the basis of the fund's current sales prospectus (the "Sales Prospectus"), the Key Investor Information Document ("KIID"), its articles of incorporation and the most recent annual and semi-annual report of the fund and after seeking the advice of an independent finance, legal, accounting and tax specialist. This document is directed only at recipients who are institutional clients, such as eligible counterparties or professional clients as defined by the Markets in Financial Instruments Directive 2014/65/EC ("MiFID") or similar regulations in other jurisdictions, or as qualified investors as defined by Switzerland's Collective Investment Schemes Act ("CISA").

Past performance is not a reliable indicator of current or future performance. Performance data does not take into account any commissions and costs charged when shares of the fund are issued and redeemed, if applicable. The return of the fund may go down as well as up, e.g. due to changes in rates of exchange between currencies. The value of the money invested in the fund can increase or decrease and there is no guarantee that all or part of your invested capital can be redeemed.

In particular, we wish to draw your attention to the following risks: Investments in the securities of emerging-market countries may exhibit considerable price volatility and – in addition to the unpredictable social, political and economic environment – may also be subject to general operating and regulatory conditions that differ from the standards commonly found in industrialized countries. The currencies of emerging-market countries may exhibit wider fluctuations. Investments in riskier, higher-yielding bonds are generally considered to be more speculative in nature. These bonds carry a higher credit risk and their prices are more volatile than bonds with superior credit ratings. There is also a greater risk of losing the original investment and the associated income payments. Investments in derivatives are often exposed to the risks associated with the underlying markets or financial instruments, as well as issuer risks. Derivatives tend to carry more risk than direct investments. Investment universe may involve investments in countries where the local capital markets may not yet qualify as recognized capital markets. The structure of ABS/MBS and the pools backing them might not be transparent which exposes the sub-fund to additional credit and prepayment risks (extension or contraction risks) depending on which tranche of ABS/MBS is purchased by the sub-fund. Money market investments are associated with risks of a money market, such as interest rate fluctuations, inflation risk and economic instability. The investments underlying this sub-fund do not take into account the EU criteria for environmentally sustainable economic activities.

Interested parties may obtain the above-mentioned documents free of charge from the authorized distribution agencies and from the offices of the fund at 11-13 Boulevard de la Foire, L-1528 **Luxembourg**. Refer for more information on the fund to the latest Sales Prospectus, KIID as well as the annual and semi-annual reports. These documents may also be downloaded from our website at vontobel.com/am. The fund authorised for distribution in the **United Kingdom** and entered into the UK's temporary marketing permissions regime can be viewed in the FCA register under the Scheme Reference Number 466625. The fund is authorised as a UCITS scheme (or is a sub fund of a UCITS scheme) in a European Economic Area (EEA) country, and the scheme is expected to remain authorised as a UCITS while it is in the temporary marketing permissions regime. This information was approved by Vontobel Asset Management SA, London Branch, which has its registered office at 3rd Floor, 70 Conduit Street, London W1S 2GF and is authorized by the Commission de Surveillance du Secteur Financier (CSSF) and subject to limited regulation by the Financial Conduct Authority (FCA). Details about the extent of regulation by the FCA are available from Vontobel Asset Management SA, London Branch, on request. The KIID can be obtained in English from Vontobel Asset Management SA, London Branch, 3rd Floor, 70 Conduit Street, London W1S 2GF or downloaded from our website vontobel.com/am.

The index data referenced herein is the property of Merrill Lynch, Pierce, Fenner & Smith Incorporated (BofAML) and/or its licensors and has been licensed for use by Vontobel. BofAML and its licensors accept no liability in connection with its use.

Although Vontobel believes that the information provided in this document is based on reliable sources, it cannot assume responsibility for the quality, correctness, timeliness or completeness of the information contained in this document. Except as permitted under applicable copyright laws, none of this information may be reproduced, adapted, uploaded to a third party, linked to, framed, performed in public, distributed or transmitted in any form by any process without the specific written consent of Vontobel. To the maximum extent permitted by law, Vontobel will not be liable in any way for any loss or damage suffered by you through use or access to this information, or Vontobel's failure to provide this information. Our liability for negligence, breach of contract or contravention of any law as a result of our failure to provide this information or any part of it, or for any problems with this information, which cannot be lawfully excluded, is limited, at our option and to the maximum extent permitted by law, to resupplying this information or any part of it to you. Neither this document nor any copy of it may be distributed in any jurisdiction where its distribution may be restricted by law. Persons who receive this document should make themselves aware of and adhere to any such restrictions. In particular, this document must not be distributed or handed over to US persons and must not be distributed in the USA.