

Factsheet | 30 November 2021

TwentyFour Select Monthly Income Fund is managed by TwentyFour Asset Management LLP and is a non-cellular company limited by shares incorporated in Guernsey and registered as a closed-ended collective investment scheme with the Guernsey Financial Services Commission. Its shares are traded on the Main Market of the London Stock Exchange.

Fund Objective

The Fund aims to generate attractive risk-adjusted returns, principally through monthly income distributions, by investing in a diversified portfolio of fixed income credit securities.

Investment Approach

The Fund will invest in a diversified portfolio of fixed income credit securities that exhibit an illiquidity premium, and which the Portfolio Managers believe represent attractive relative value.

These securities will include (but are not limited to): corporate bonds, asset-backed securities, high yield bonds, bank capital, Additional Tier 1 securities, payment-in-kind notes and leveraged loans. Uninvested cash or surplus capital or assets may be invested on a temporary basis in cash and/or a range of assets including money market instruments and government bonds. The Fund may also use derivatives.

This is only a summary; details of the Fund's investment policy, including investment restrictions, are set out more fully in the Prospectus.

Typical investors for whom these Ordinary Shares are intended are professional investors or professionally advised retail investors who are principally seeking monthly income from a portfolio of credit securities.

The shares are excluded from the FCA's restrictions which apply to non-mainstream investment products, because the Fund would qualify as an investment trust if the Fund was based in the UK.

Further Information and Literature: TwentyFour Asset Management LLP

T. 020 7015 8900

- E. sales@twentyfouram.com
- W. www.twentyfouram.com

Vontobel



Performance



Cumulative Performance	1m						5у
NAV per share inc. dividends	-0.46%	-0.64%	1.2	25%	8.49%	25.61%	45.45%
Discrete Performance	YTD	2020	2019	2018	2017	2016	Inception
NAV per share inc. dividends	6.66%	5.73%	11.94%	-1.41%	14.56%	8.20%	58.55%
Rolling Performance	30/11/2020 30/11/2021		/2019 - ./2020	30/11/20 30/11/20		l/2017 - 1/2018	30/11/2016 - 30/11/2017
NAV per share inc. dividends	8.49%	5.7	'6%	9.48%	-0.	.59%	16.48%

Past performance is not a reliable indicator of future performance. The performance figures shown are in GBP on a mid-to-mid basis inclusive of net reinvested income and net of all fund expenses. Performance data does not take into account any commissions and costs charged when shares of the fund are issued and redeemed. The value of an investment and the income from it can fall as well as rise as a result of market and currency fluctuations and you may not get back the amount originally invested.

Top Ten Holdings

Security	Sector	% of the whole fund
NATIONWIDE BLDG 10.25 PERP	Banks	4.55
ROTHESAY LIFE 6.875 PERP	Insurance	2.93
COVENTRY BDG SOC 6.875 PERP	Banks	2.82
SANTANDER UK PLC 10.375 PERP	Banks	2.02
ARMDA 4X F	ABS	1.95
ARBR 2014-2X FRR	ABS	1.92
AAREAL BANK AG 6.641 PERP	Banks	1.83
OAKNORTH BANK 7.75 01/06/2028	Banks	1.78
VSKH 3 C6-1	ABS	1.72
UNIPOLSAI ASSICU 6.375 PERP	Insurance	1.68

Fund Facts

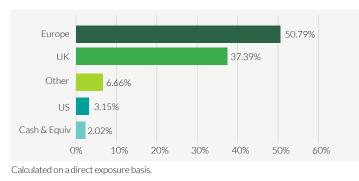
Type of Fund:	Closed-ended investment fund
Listing & Trading:	UKLA Official List; LSE Main Market
ISA & SIPP Eligible:	Yes
Launch Date:	10 March 2014
Base Currency:	GBP
NAV Calculation:	As of each Wednesday and each month end
Dealing:	Daily during LSE opening hours
Market Capitalisation:	£180.1 mn
Shares in Issue:	193.2 mn
Current Price per Share:	93.20p
Current NAV per Share:	91.09p
Premium / (Discount) to NAV:	2.32%
Gross Purchase Yield:	7.07%
Gross Mark-to-Market (MTM) Yield:	6.73%
Interest Rate Duration:	2.34 yr
Credit Spread Duration:	4.10 yr
3yr Volatility:	14.18%

A BOUTIQUE OF VONTOBEL ASSET MANAGEMENT

Rating Breakdown



Geographical Breakdown



Trading Information

TIDM	SMIF
ISIN	GG00BJVDZ946
SEDOL	BJVDZ94
Distribution Frequency	Monthly
AMC (%)	0.75%
OCF (%)*	1.18%

*Based on the six-month period ended 31 March 2021 on an annualised basis. This figure may vary from year to year

Fund Managers



ESG Integration Policy

The Fund considers environmental, social and governance (ESG) factors in the investment process, utilising an integrated approach.

Key Risks

- All financial investment involves risk. The value of your investment isn't guaranteed, and its value and income will rise and fall. Investors may not get back the full amount invested.
- Past performance is not a reliable indicator of future performance, and the Fund may not achieve its investment objective.
- Past performance is not a reliable indicator of future performance, and the Fund may not achieve its investment objective. Fixed income carries two main risks, interest rate risk and credit risk: (1) Where long term interest rates rise, there is a corresponding decline in the market value of bonds and vice versa; (2) Credit risk refers to the possibility that the issuer of the bond will not be able to repay the principal and make interest payments. Typically, sub-investment grade securities will have a higher risk of issuer default, and are generally considered to be more illiquid than investment grade securities. The Fund can invest in structured credit products or asset-backed securities (ABS). The issuer of such products may not receive the full amounts owed to them by underlying borrowers, which would affect the performance of the Fund. Credit and prepayment risks also vary by tranche which may affect the Fund's performance. The Fund has the ability to use derivatives, including but not limited to FX forwards, for hedging and EPM purposes only. This may magnify gains or losses. Investments in emerging markets may be affected by political developments, currency fluctuations, illiquidity and volatility.

Further Information



TwentyFour AM John Magrath Tel. 020 7015 8912 john.magrath@twentyfouram.com

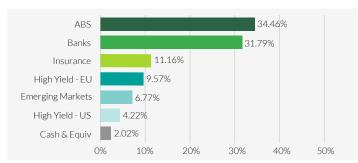


Numis Securities Sam Murphy Tel. 0207 260 1232 s.murphy@numis.com

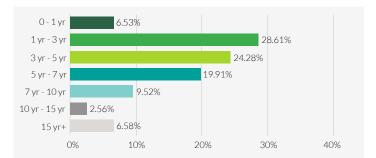
Further information on fund charges and costs are included on our website at www.twentyfouram.com

THIS FACTSHEET IS FOR FINANCIAL ADVISERS AND INSTITUTIONAL/PROFESSIONAL INVESTORS ONLY. NO OTHER PERSONS SHOULD RELY ON THE INFORMATION CONTAINED WITHIN THIS DOCUMENT. For non-rated sovereigns the issuing sovereign's rating will be used. In making any investment in TwentyFour Select Monthly Income Fund, investors should rely solely on the Prospectus and not the summary set out in this document. The Prospectus and the Key Information Document (KID) are available in English at www.selectmonthlyincomefund.com. For definitions of the investment terminology used within this document please see glossary at: https://twentyfouram.com/glossary. TwentyFour Asset Management LLP is able to assist those institutional clients who require it with meeting their Solvency II (including its UK onboarding and onshoring legislation) obligations. In particular, TwentyFour Asset Management LLP will make all reasonable endeavours to comply with the Solvency II Regulations 2015 Article 256. Please contact the Compliance Department at compliance@twentyfouram.com for more information. TwentyFour Asset Management LLP is a Limited Liability Partnership incorporated in England under Partnership No. OC335015 with its registered office at 8th Floor, The Monument Building, 11 Monument Street, London EC3R 8AF and is authorised and regulated in the UK by the Financial Conduct Authority, FRN No. 481888.

Sector Breakdown



Maturity Profile



Calculated as the expected maturity date or call date or as the weighted average life for amortising Asset Backed Securities.

Recent Dividends

Туре	Ex-div date	Payment date	Amount
1st interim	18/11/2021	30/11/2021	0.50p
12th final	14/10/2021	29/10/2021	1.02p
11th interim	16/09/2021	30/09/2021	0.50p
10th interim	12/08/2021	31/08/2021	0.50p
9th interim	15/07/2021	30/07/2021	0.50p
8th interim	17/06/2021	30/06/2021	0.50p





Felipe Villarroel Partner. Portfolio Management industry experience

Pierre Beniguel Portfolio Management, industry experience since 2010.