



Factsheet | 30 June 2021

TwentyFour Income Fund Limited (the 'Company', 'Fund') is managed by TwentyFour Asset Management LLP and is a non-cellular company limited by shares incorporated in Guernsey and registered as a closed-ended collective investment scheme with the Guernsey Financial Services Commission. Its shares are traded on the Main Market of the London Stock Exchange.

Fund Objective

The Fund aims to generate attractive risk adjusted returns principally through income distributions.

Investment Approach

The fund will invest in a diversified portfolio of predominantly UK and European Asset Backed Securities. Uninvested cash or surplus capital or assets may be invested on a temporary basis in cash and/or a range of assets including money market instruments and government bonds. Efficient portfolio management techniques can be employed such as currency hedging, interest rate hedging and the use of derivatives such as credit default swaps to help mitigate market volatility.

Shareholders may elect to realise all or part of their holdings of Ordinary Shares every three years. In the event that investors elect to realise all or part of their holdings of Ordinary Shares, the Company may, but shall not be obliged to offer to redeem, repurchase or purchase those Ordinary Shares. Any Ordinary Shares that are not redeemed, repurchased or purchased shall be converted into Realisation Shares. Assets and liabilities attributable to Shareholders holding Realisation Shares will be managed as part of a separate realisation programme with the aim of making progressive returns of cash to the holders of Realisation Shares as soon as practicable.

This is only a summary; details of the investment policy, including investment restrictions, are set out in the Prospectus.

Further Information and Literature: TwentyFour Asset Management LLP

- T. 020 7015 8900
- E. sales@twentyfouram.com
- W. www.twentyfouram.com

Vontobel

Performance



| Cumulative Performance | | | | 6m | | | |
|------------------------------|------------------------|-------|-------------------|----------------------|--------|--------------------|----------------------------|
| NAV per share inc. dividends | 0.38% | 2.16% | 4. | .54% | 16.12% | 16.05% | 46.20% |
| Discrete Performance | YTD | 2020 | 2019 | 2018 | 2017 | 2016 | Inception |
| NAV per share inc. dividends | 4.54% | 5.97% | 5.04% | 2.39% | 13.51% | 4.28% | 86.62% |
| Rolling Performance | 30/06/202 30/06/202 | | /2019 - 5/2020 | 29/06/20 28/06/20 | | 5/2017 - 6/2018 | 30/06/2016 - 30/06/2017 |
| NAV per share inc. dividends | 16.12% | -2. | 70% | 2.71% | 6 7. | 66% | 17.01% |

Past performance is not a reliable indicator of future performance. The performance figures shown are in GBP on a mid-to-mid basis inclusive of net reinvested income and net of all fund expenses. Performance data does not take into account any commissions and costs charged when shares of the fund are issued and redeemed. The value of an investment and the income from it can fall as well as rise as a result of market and currency fluctuations and you may not get back the amount originally invested.

Top Ten Holdings

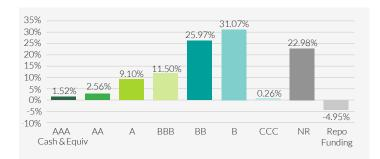
| Security | Sector | % of the whole fund |
|----------------|------------|---------------------|
| SYON 2019-1 | RMBS | 4.04% |
| VSKH 3 | RMBS | 3.82% |
| CASTE 2020-1 | RMBS | 3.33% |
| OPTOM 3 | RMBS | 3.26% |
| ERF 5 | RMBS | 3.05% |
| TGCAB 1 | RMBS | 2.94% |
| TLPNS 1 | RMBS | 2.64% |
| TAURS 2020-NL1 | CMBS | 2.39% |
| SYON 2020-1 | RMBS | 2.27% |
| ECARA 11 | Auto Loans | 1.87% |

Fund Facts

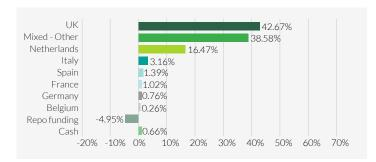
| Type of Fund: | Closed-ended investment fund |
|--|---|
| Listing & Trading: | UKLA Official List; LSE Main Market |
| ISA & SIPP Eligible: | Yes |
| Launch Date: | 6 March 2013 |
| Base Currency: | GBP |
| NAV Calculation: | As of the last business day of each week and each month |
| Dealing: | Daily during LSE opening hours |
| Market Capitalisation: | £549.2 mn |
| Shares in Issue: | 508.5 mn |
| Current Price per Share: | 108.00p |
| Current NAV per Share: | 113.25p |
| Premium / (Discount) to NAV: | -4.64% |
| Gross Purchase Yield: | 8.11% |
| Gross Mark-to-Market (MTM) Yield: | 7.12% |
| Interest Rate Duration: | 0.08 yr |
| Credit Spread Duration: | 2.58 yr |
| WAL: | 3.21 yr |
| 3yr Volatility: | 11.36% |
| Repo Funding (max. 25% of net assets): | -4.95% |

A BOUTIQUE OF VONTOBEL ASSET MANAGEMENT

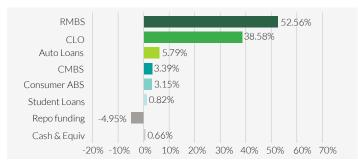
Rating Breakdown



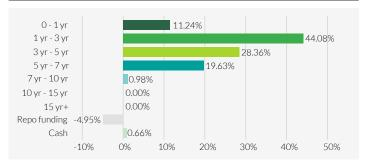
Geographical Breakdown (Issuer)



Sector Breakdown



Weighted Average Life Breakdown



Calculated as the expected maturity date or call date or as the weighted average life for amortising Asset Backed Securities.

Recent Dividends

| TIDM | TFIF | Туре | Ex-div date | Payment date | Amount |
|------------------------|--------------|-------------|-------------|--------------|--------|
| | GG00B90J5Z95 | 4th final | 22/04/2021 | 07/05/2021 | 1.91p |
| SEDOL | B90J5Z9 | 3rd interim | 21/01/2021 | 05/02/2021 | 1.50p |
| Distribution Frequency | Quarterly | 2nd interim | 15/10/2020 | 30/10/2020 | 1.50p |
| AMC (%) | 0.75 | 1st interim | 16/07/2020 | 31/07/2020 | 1.50p |
| | 0.97 | 4th final | 16/04/2020 | 30/04/2020 | 1.90p |

Fund Managers

Trading Information

| Robert FordBen HaywardAza TeeuwenDouglas CharlePartner, PortfolioPartner, PortfolioPartner, PortfolioPartner, PortfolioManagement, industryManagement, industryManagement, industryManagement, industryexperience since 1986.experience since 1998.experience since 2007.experience since | olio Portfolio Management, Portfolio Managemen , industry industry experience industry experience |
|---|--|
|---|--|

ESG Integration Policy

The Fund considers environmental, social and governance (ESG) factors in the investment process, utilising an integrated approach.

Key Risks

- All financial investment involves risk. The value of your investment isn't guaranteed, and its value and income will rise and fall. Investors may not get back the full amount invested.
- Past performance is not a reliable indicator of future performance, and the Fund may not achieve its investment objective.
- The Fund invests in structured credit products or asset-backed securities (ABS). The issuer of such products may not receive the full amounts owed to them by underlying borrowers, which would affect the value of the Fund. Credit and prepayment risks also vary by tranche which may affect the Fund's performance.
- The Fund has the ability to use derivatives, including but not limited to FX forwards, for hedging and EPM purposes only. This may magnify gains or losses.
- Typically, sub-investment grade securities will have a higher risk of issuer default, and are generally considered to be more illiquid than investment grade securities.

Further Information



TwentyFour AM John Magrath Tel. 020 7015 8912 john.magrath@twentyfouram.com



Numis Securities Chris Gook Tel. 020 7260 1378 c.gook@numis.com

Further information on fund charges and costs are included on our website at www.twentyfouram.com

THIS FACTSHEET IS FOR FINANCIAL ADVISERS AND INSTITUTIONAL/PROFESSIONAL INVESTORS ONLY. NO OTHER PERSONS SHOULD RELY ON THE INFORMATION CONTAINED WITHIN THIS DOCUMENT. No recommendations to buy or sell investments are implied. In making any investment in TwentyFour Income Fund, investors should rely solely on the Prospectus and the Key Information Document (KID) and not the summary set out in this document. The Prospectus and KID are available in English at www.twentyfourincomefund.com . For definitions of the investment terminology used within this document please see glossary at: https://twentyfouram.com/glossary. TwentyFour Asset Management LLP is able to assist those institutional clients who require it with meeting their Solvency II (including its UK onboarding and onshoring legislation) obligations. In particular, TwentyFour Asset Management LLP will make all reasonable endeavours to comply with the Solvency II Regulations 2015 Article 256. Please contact the Compliance Department at compliance@twentyfouram.com for more information. TwentyFour Asset Management LLP is a Limited Liability Partnership incorporated in England under Partnership No. OC335015 with its registered office at 8th Floor, The Monument Building, 11 Monument Street, London EC3R 8AF and is authorised and regulated in the UK by the Financial Conduct Authority, FRN No. 481888.