

# TwentyFour Income Fund

This Factsheet is for professional UK investors only/not for public viewing or distribution

**TwentyFour Income Fund** Limited (the 'Company', 'Fund') is managed by TwentyFour Asset Management LLP and is a non-cellular company limited by shares incorporated in Guernsey and registered as a closed-ended collective investment scheme with the Guernsey Financial Services Commission. Its shares are traded on the Main Market of the London Stock Exchange.

# **Fund Objective**

The Fund aims to generate attractive risk adjusted returns principally through income distributions.

#### Investment Approach

The fund will invest in a diversified portfolio of predominantly UK and European Asset Backed Securities. Uninvested cash or surplus capital or assets may be invested on a temporary basis in cash and/or a range of assets including money market instruments and government bonds. Efficient portfolio management techniques can be employed such as currency hedging, interest rate hedging and the use of derivatives such as credit default swaps to help mitigate market volatility. Shareholders may elect to realise all or part of their holdings of Ordinary Shares every three years. In the event that investors elect to realise all or part of their holdings of Ordinary Shares, the Company may, but shall not be obliged to offer to redeem, repurchase or purchase those Ordinary Shares. Any Ordinary Shares that are not redeemed, repurchased or purchased shall be converted into Realisation Shares. Assets and liabilities attributable to Shareholders holding Realisation Shares will be managed as part of a separate realisation pool and in accordance with an orderly realisation programme with the aim of making progressive returns of cash to the holders of Realisation Shares as soon as practicable. This is only a summary; details of the investment policy, including investment restrictions, are set out in the Prospectus.

# Fund Facts

Type of Fund:	Closed-ended investment
Listing & Trading:	UKLA Official List; LSE Main Market
ISA & SIPP Eligible:	Yes
Launch Date:	6 March 2013
Base Currency:	GBP
NAV Calculation:	As of the last business day of each week and each month
Dealing:	Daily during LSE opening hours
Market Capitalisation:	£583.5 mn
Shares in Issue:	508.5 mn
Current Price per Share:	114.75p
Current NAV per Share:	113.78p
Premium / (Discount) to NAV:	0.85%
Gross Purchase Yield:	8.05%
Gross Mark-to-Market (MTM) Yield:	6.90%
Interest Rate Duration:	0.08 yr
Credit Spread Duration:	2.70 yr
WAL:	3.15 yr
3yr Volatility:	11.30%
Repo Funding (max. 25% of net assets):	-3.15%

Further Information and Literature: TwentyFour Asset Management LLP

Г. 020 7015 8900

. sales@twentyfouram.com

W. twentyfouram.com

#### Performance



NAV per share inc. dividends	0.52%	1.23%	3.1	7%	7.85%	20.05%	39.52%
Discrete Performance	2021	2020	2019	2018	2017	2016	Inception

Discrete Performance	2021	2020	2019	2018	2017	2016	Inception	
NAV per share inc. dividends	7.85%	5.97%	5.04%	2.39%	13.51%	4.28%	92.53%	

Rolling Performance	31/12/2020 -	31/12/2019 -	31/12/2018 -	31/12/2017 -	31/12/2016 -
	31/12/2021	31/12/2020	31/12/2019	31/12/2018	31/12/2017
NAV per share inc. dividends	7.85%	5.97%	5.04%	2.39%	13.51%

Past performance is not a reliable indicator of future performance. The performance figures shown are in GBP on a mid-to-mid basis inclusive of net reinvested income and net of all fund expenses. Performance data does not take into account any commissions and costs charged when shares of the fund are issued and redeemed. The value of an investment and the income from it can fall as well as rise as a result of market and currency fluctuations and you may not get back the amount originally invested.

# Top Ten Holdings

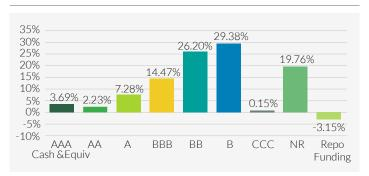
Security	Sector	% of the whole fund
SYON 2019-1	RMBS	3.80%
SYON 2020-2	RMBS	3.65%
CASTE 2020-1	RMBS	3.29%
ERF 5	RMBS	3.14%
TGCAB 1	RMBS	2.96%
TLPNS 1	RMBS	2.72%
VSKH 3	RMBS	2.45%
TAURS 2020-NL1	CMBS	2.27%
SYON 2020-1	RMBS	2.21%
HWAYS 2021-1	CMBS	1.92%

# Key Risks

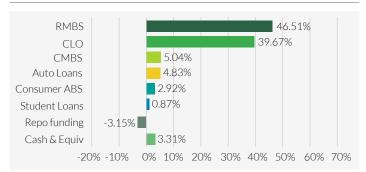
- All financial investment involves risk. The value of your investment isn't guaranteed, and its value and income will rise and fall. Investors may not get back the full amount invested.
- Past performance is not a reliable indicator of future performance, and the Fund may not achieve its investment objective.
- The Fund invests in structured credit products or asset-backed securities (ABS). The issuer of such
  products may not receive the full amounts owed to them by underlying borrowers, which would affect
  the value of the Fund. Credit and prepayment risks also vary by tranche which may affect the Fund's
  perfomance.
- The Fund has the ability to use derivatives, including but not limited to FX forwards, for hedging and EPM purposes only. This may magnify gains or losses.
- Typically, sub-investment grade securities will have a higher risk of issuer default, and are generally
  considered to be more illiquid than investment grade securities.



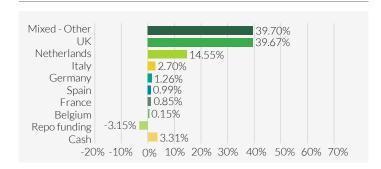
# Rating Breakdown



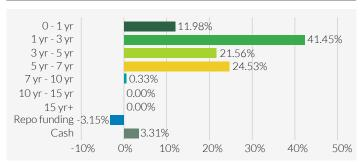
#### Sector Breakdown



# Geographical Breakdown (Issuer)



# Weighted Average Life Breakdown



Calculated as the expected maturity date or call date or as the weighted average life for amortising Asset Backed Securities.

# **Trading Information**

TIDM	TFIF
ISIN	GG00B90J5Z95
SEDOL	B90J5Z9
Distribution Frequency	Quarterly
AMC (%)	0.75
OCF (%)*	0.97

 $<sup>^*\</sup>mbox{Based}$  on the year ended 31 March 2021. This figure may vary from year to year.

# **Recent Dividends**

Туре	Ex-div date	Payment date	Amount
2nd interim	21/10/2021	05/11/2021	1.50p
1st interim	15/07/2021	30/07/2021	1.50p
4th final	22/04/2021	07/05/2021	1.91p
3rd interim	21/01/2021	05/02/2021	1.50p
2nd interim	15/10/2020	30/10/2020	1.50p

# **ESG Integration Policy**

The Fund considers environmental, social and governance (ESG) factors in the investment process, utilising an integrated approach.

# **Further Information**



TwentyFour AM John Magrath Tel. 020 7015 8912 john.magrath@twentyfouram.com



Numis Securities Sam Murphy Tel. 0207 260 1232 s.murphy@numis.com

### Further information on fund charges and costs are included on our website at www.twentyfouram.com